# Trucker Diagnostics

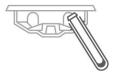


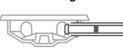
#### **2-Stage Horizontal Rotor**

Our patented swing-out horizontal rotor design incorporates a unique test tube holder that produces the ideal horizontally separated samples.



#### **Rotation Angle**





## 642E

## SINGLE-SPEED ELECTRONIC CENTRIFUGE

6252 =

Part # 00-018-009-001

The 642E is the world's best-selling clinical laboratory centrifuge.

Easy two-button operation ensures repeatability and standardization, while advanced design delivers high-quality blood separation every time. Its preset speed and runtime make the 642E the ideal choice for consistency in doctor's offices, patient service centers, and outreach locations.

#### **Easy to Use**

Spin samples with the press of just one button. The 642E processes tubes up to 16  $\times$  100 mm or 10 mL for chemistry, coag, and PPP.

#### **Simple Settings**

The 642E features a preset runtime of 10 minutes at 1600 xg (3380 RPM) for all common chemistry needs.

#### **Built to Last**

No routine maintenance. The brushless motor and unique convection-based cooling system ensure years of high-quality separations.

#### **Engineered for Safety**

Protect your lab with the clear, shatterproof lid, which locks until the centrifuge has stopped completely.

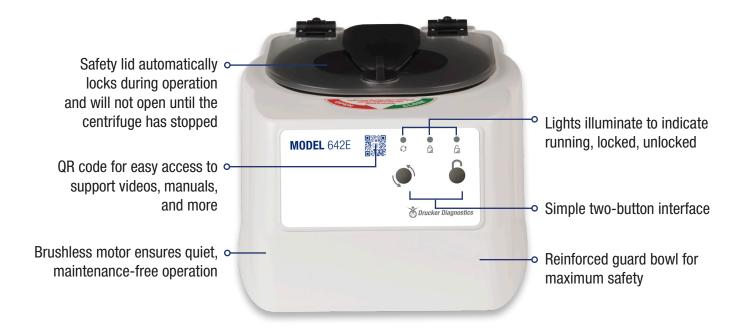
#### A Great Value

Get the world's #1 clinical laboratory centrifuge at a price that fits any budget. The unit arrives ready for use with the horizontal rotor, carriers, and a 2-year warranty included in the affordable price.

Applications	Max Speed	Max Capacity	Included	Warranty
Chemistry, Coag, PPP	3380 Max RPM 1600 xg Max RCF	<b>6 x</b> up to 16 x 100 mm or 10 mL tubes	Horizontal Rotor <b>6 x</b> 16 x 100 mm Blue Carrier	2 years Extended warranty options available

### Designed, built, and supported in the USA

## 642E Centrifuge



Standard Preset Cycles	Time	RPM	G-Force
Cycle 1	10 min	3380	1600

	Part Numbers		
	Centrifuge	00-018-009-001	
Included	16 x 100 mm Carrier, Blue (6 qty)	7713079K	
	1-1.5 mL Microtainer Tube Adapter (6 qty)	03-1-0007-0059K	
Optional	1 yr Warranty Extension	03-0-0007-0001	
	2 yr Warranty Extension	03-0-0007-0002	
	3 yr Warranty Extension	03-0-0007-0006	

Specifications				
Sound level	64 dBA			
Dimensions (W x D x H)	12 x 14 x 9 in 30.5 x 35.6 x 22.9 cm			
Weight	11 lbs (5 kg)			
Max RPM	3380 RPM			
Max G-Force	1600 xg			
Power	115 V – 50/60 Hz			

(adapters available for a variety of tube sizes)





druckerdiagnostics.com sales@druckerdiagnostics.com

+1-866-265-1486 (U.S. only) +1-814-692-7661