

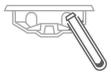




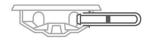
### 2-Stage Horizontal Rotor

Our patented swing-out horizontal rotor design incorporates a unique test tube holder that produces the ideal horizontally separated samples.

#### **Loading Angle**



#### **Rotation Angle**



### 642B

# HORIZONTAL SINGLE-SPEED CENTRIFUGE

Part # 00-016-009-001

Produce high-quality sample separations at our most affordable price. The 642B's simple, single-speed settings and adjustable mechanical timer meet a variety of blood specimen preparation needs. The unique rotor design allows for horizontal processing with minimal maintenance and no hassle.

#### **A Great Value**

Unbeatable quality for any budget. Each unit arrives ready to run with a rotor, tube holders, and 2-year warranty included in the affordable price.

### **Easy to Use**

The 642B offers powerful single-speed processing with an easily adjustable mechanical timer. Set to run at a constant 1,600 xg, the 642B allows selection of cycle time from 1 to 30 minutes.

### **Cool Operation**

Unique design of the motor housing and rotation chamber keeps specimens cool during processing.

#### **Built to Last**

Reinforced components and brushless motor provide years of maintenance-free operation. The clear, shatterproof lid enhances lab safety.

### **For Better Repeatability**

When consistency is key, please consider the single-speed, electronic **642E**. The 642E is the world's best-selling clinical laboratory centrifuge and features a simple, two-button interface and preset runtime for all common chemistry needs.



Model 642E

-	 0.00	
/\ mi	Ott	ana
App	7111	

Chemistry, Coag, PPP

## **Max Speed**

1,600 xg Max RCF 3,380 Max RPM

## **Max Capacity**

**6 x** 75-100 mm 3-10 mL

### Included

Horizontal Rotor, Tube Holders


## **Warranty**

2 years Rotor: lifetime warranty

# 642B Centrifuge

Part Numbers	642B	
Centrifuge	00-016-009-001	
75-100 mm tube holders	7713079 (6 qty)	
1 yr Warranty Extension	03-0-0007-0001	
2 yr Warranty Extension	03-0-0007-0002	
3 yr Warranty Extension	03-0-0007-0006	

Specifications	642B	
Sound level	65 dBA	
Dimensions (W x D x H)	12 x 14 x 9 in	
	30 x 36 x 23 cm	
Weight	11 lbs (5 kg)	
Max RPM	3380 RPM	
Max G-Force	1600 xg	
Power	115 V – 50/60 Hz	



## OTHER DRUCKER MODELS



**642E**World's #1 clinical lab centrifuge
For blood



**HORIZON**3 preset cycles, available for 6, 12, 24 tubes
For blood and urine



HORIZON Flex
Digital display, available for 6, 12, 24 tubes
10 cycles, for blood and urine













druckerdiagnostics.com sales@druckerdiagnostics.com

+1-866-265-1486 (U.S. only) +1-814-692-7661